Operations Divison OCC



Municipal Transportation Agency



Muni Service Delivery Daily Report

Wednesday, July 8, 2009



mm operations

Operations Divison OCC



Municipal Transportation Agency



Content

Baseball game service summary	3
Not outs for the a.m. rush hour	4
Not outs for the p.m. rush hour	5
Daily not outs & RDO report	6
• Accidents & line delays > 20 minutes	7
 Vehicles availability and maintenance reports 	
Light Rail Vehicles Count (chart)	10
Light Rail Maintenance Hold	11
Light Rail Maintenance Available	12
Light Rail Maintenance Count	13
Motor & Trolley Buses Pull Outs (chart)	14
Motor & Trolley Buses Pull Outs (details)	15
Operators absenteeism report	16

	Count	Time						
Baseball Game Service Sumr	nary Rep	ort						
JULY 8, 2009								
ATTENDANCE: 34157		UMBER						
OF PASSENGERS (appr.): 31	40							
Trains pulled out - scheduled	6							
Trains pulled out - actual	4							
Pre-game inbound (IB) service	е							
Game started		12:45						
First IB trip at Embarcadero		10:44						
Last IB trip at Embarcadero		13:33						
Number of special IB trips	9							
Number of regular IB trips	38							
Total pre-game trips	47							
Average IB headway		3:39						
Standard deviation		2:21						
Post-game outbound (OB) se	rvice							
Game ended		15:05						
First OB trip at Embarcadero		15:08						
Last OB trip at Embarcadero		15:30						
Load completed		15:30						
Trips to Castro	0							
Trips to Embarcadero	0							
J	0							
KT	2							
L	2							
M	0							
N	3							
Total post-game trips	7							
Average OB headway		4:49						
Standard deviation		2:26						

		7/09/09	AM NOLO RE	PORT		
Cable	e Car	0	0	0	0	
Fly	nn	0	0	0	2	
Kirkl	and	7	0	1	0	2=2; 19=1; 28=3; 1X=1
Woo	ods	0	0	0	1	
Potr	ero	2	0	0	0	41=2
Pres	sidio	0	0	2	0	
	Metro	0	0	0	0	
	F line	0	0	0	0	
TOT		9	0	3	3	
JIQI I	Events					

REPORT DATA AS OF

0740 AM

Not-Outs:	Not-Outs:	Late Pull-outs:	Late Pull-outs:	Lines affected
No	No	No Operators	No Equipment	
Operators	Equipment			

07 08 09 WEDNESDAY PM NOLO REPORT

Cabl	e Car	2	0	0	0	59=1 61=1
Fly	/nn	0	0	0	0	
Kirk	land	1	0	0	0	2=1
Wo	ods	3	0	0	0	16X=1 37=1 44=1
Pot	rero	0	0	0	0	
Pres	sidio	1	0	0	0	45=1
	Metro	5	0	0	0	L=2 M=2 N=1
	F line	0	0	0	0	
TO	TAL	12	0	0	0	

Special Events			
Division			

REPORT DATA COMPILED AS OF - 1600HRS

	Runs Missed	RDO		Daily Runs Scheduled	Daily Runs Missed	Daily RDO	Daily Missed Runs %		
Missed Service By D Weekday 7/8/2009 Revised 6/15/09	•								
Cable Car one-piece	0	2	0.0%	<u> </u>	0	2	0.0%		
Cable Car multi-piece	0		0.0%						
Flynn one-piece	0	0	0.0%	154	0	0	0.0%		
Flynn multi-piece	0	Ü	0.0%	101	Ŭ	· ·	0.070		
Kirkland one-piece	1	2	1.8%	212	2	2	0.9%		
Kirkland multi-piece	2	۷	2.0%	212	۷		0.570		
Woods one-piece	1	3	1.1%	251	3	3	1.2%		
Woods multi-piece	4	5	4.0%	251	3	3	1.2/0		
Potrero one-piece	1	0	1.5%	212	1	0	0.5%		
Potrero multi-piece	0	0	0.0%	212	I	U	0.5%		
Presidio one-piece	0	1	0.0%	174	0	1	0.0%		
Presidio multi-piece	0	-	0.0%	174	U	ı	0.076		
Metro one-piece	3	4	4.5%	146	7	4	4.8%		
Metro multi-piece	8	4	16.3%	140	/	4	4.0%		
F Line one-piece	1	0	10.0%	33	1	0	2.00/		
F Line multi-piece	0	U	0.0%	33		U	3.0%		
System total				1231	14	12	1.1%		


Accidents

Wed Jul 08, 2009

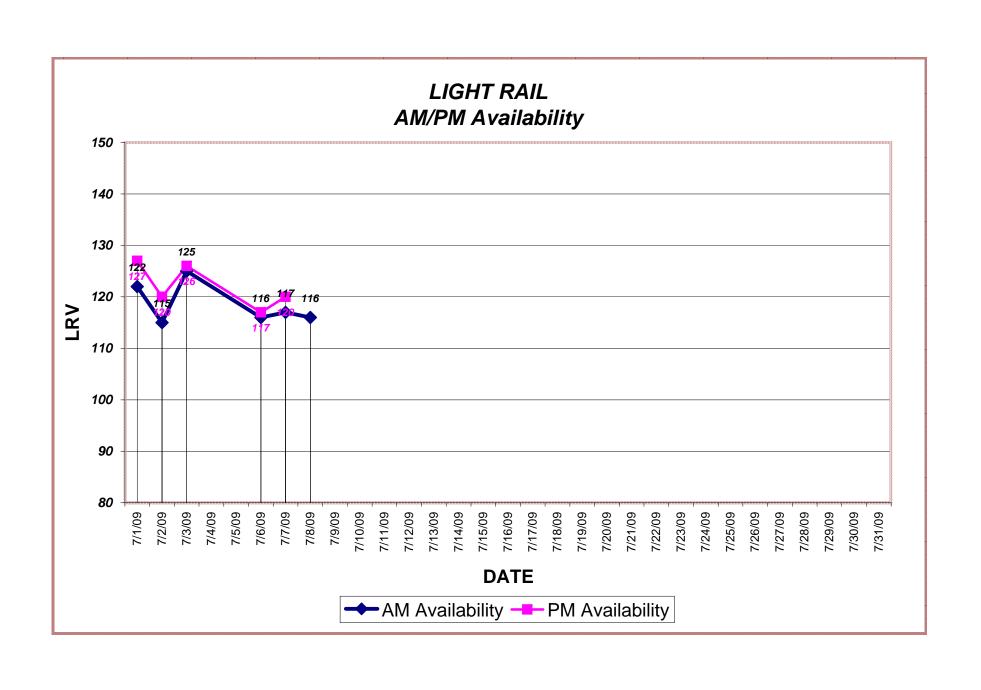
TIME DATE		CALL FROM DIVISION	To CC	/ \IJ#	Run	LINE	VEH	LOCATION	Nature of Occurrence Action Taken	
09:56 07/08/09		MOTORMAN GV	13	05	170	F	0952	30TH. STREET & CHURCH STREET (IB)	LEFT HIS CONDUCTOR BEHIND @ GENEVA DIVISION, DUE TO A DELAY PULLING OUT, SFPD ACTIVITY, AND CONDUCTOR WENT FOR PERSONAL NECESSITY WITHOUT THE MOTORMANS KNOWLEDGE. WAITING FOR CONDUCTOR @ 30TH. STREET & CHURCH STREET IN THE STRAIGHT TRACK.	
					1	0558	371	INSP. 4-C-55A HAYNES RESP., 4-M-2 WILLIAMS, G.*, CONDUCTOR GOT ON A J-LINE CAR TO GO OUT TO 30TH. STREET & CHURCH STREET. INSP. 4-T-42A PINTO INTERVIEWED BOTH THE CONDUCTOR & MOTORMAN. VEH DELAY: 00:20		
10:52		OPERATOR	11	3	500	38	6247	GEARY & 3RD AVENUE (IB)	ACCIDENT COACH AND TOW TRUCK	
07/08/09		FL			1	0559	05	INSPECTOR VICKERS,E.CLEARED	Veh delay: 00:33	
16:46 07/08/09	R	OPERATOR KI	29	4	756	28	8315	DOYLE DRIVE (NB)	ACCIDENT-MUNI & GOLDEN GATE TRANSIT COACH (MINOR DAMAGE)	
					1	0559	993	[MINOR DAMAGE] SENIOR STAFF*; SYSTEMS SAFETY*; KIRKLAND SUPT.*; CLAIMS-6A42*; VIDEO PULLEI 1ST PAGE 1845 HRS; 1M4-A. ANDREWS*; INSP. V. HOLMES REPORTS BOTH COACHES TRAVELING N/B ON DOYLE DRIVE FROM RICHARDSON DRIVE; COACHES WERE IN ST AND GO TRAFFIC; THE L/FRONT DRIVERS MIRROR OF GOLDEN GATE TRANSIT COAC #641 (RUN 216, ROUTE 54, BLOCK 4031) MADE CONTACT WITH THE REAR MOST RIGH SIDE PASSENGER WINDOW OF COACH #8315 CAUSING A SPIDER WEB CRACK. GOLD GATE TRANSIT SHOP REPLACED THE MIRROR ON COACH #641 AND CONTINUED IN SERVICE; GG TRANSIT DISTRICT 3 SUPERVISOR: LAVERNA GRIFFIN (415) 257-4478, RESPONDED TO THE SCENE. NO POST ACCIDENT 799 REQUIRED. VEH DELAY: 01:46		

TIME	CALL FROM	То	∩D#	DUN	LINE	VEH	Location	Nature of Occurrence		DEL	.AY	
DATE	Division	CC	OF#	KUN	LINE	VEN	LOCATION	Action Taken	DI	START	END	CC
	OPERATOR		7	419	30	7001	COLUMBUS & BAY (OB)	ACCIDENT COACH MIRROR AND POLE	OB	16:48	17:15	11
07/08/09	PO			1	0559	74	INSPECTOR HENDERSO 00:27	N,B.CLEARED,NO DAMAGE V EH DELAY:				
17:11 07/08/09	OPERATOR KI	7	2	713	28	8019		ACCIDENT-COACH & AUTOMOBILE (MINOR DAMAGE; AUTOMOBILE FLED SCENE)	IB	17:11	18:00	11
				1055989 (FOR PASSENGERS WHE CONTACT WITH THE COI BUMPER. DAMAGE TO C	NSP. J. GIANG RESPONDED; COACH WAS STOPPED IN BUS ZONE OR PASSENGERS WHEN AN UNIDENTIFIED AUTOMOBILE MADE ONTACT WITH THE CORNER OF THE COACH'S LEFT REAR UMPER. DAMAGE TO COACH IS MINOR; NO POST ACCIDENT TEST EQUIRED. Veh delay: 00:49				
19:58 07/08/09	OPERATOR WO	29	4	200	54	8187	HUDSON BETWEEN SHOT FIRE AT COACH CASHMERE & KEITH (IB)		IB	19:58	21:29	38
				1	0557	44	PERATOR REPORT SHOT FIRE AT COACH, PROJECTILE STRUCK //INDOW #6 (2ND FROM THE REAR), SHATTERED GLASS CUT OREHEAD OF JUVENILE, TREATED AND RELEASED, WITH A UPERFICIAL WOUND, SFPD #3C13D, CASE #090695796, VIDEO*, LAIMS 6A42*, MEDIC #92, MANAGER ANDREWS, A, INSPECTOR UKER, E., SYST. SAF. K. ANDERSON*, 311*, HILL, D.*, TRAVIS- LLEN,M.*, KELLY, J.*, TRUE,J.*, LOUIE, R.*, POPP,N.*,PARRA,A.*, IDEO*, PEER ASSISTANCE*, 54-LINE RE-ROUTE FROM 3RD AND UDSON TO 3RD AND PALOU FOR DURATION OF SERVICE. SI //OODS N/R Veh delay: 01:31					
23:31 07/08/09	OPERATOR WO	16	1				WINSTON (IB)	ALTERCATION (PASSENGER / PASSENGER)	IB	23:31	23:37	16
				1	0557	58	SFPD 12-15 STAR 2340 C	LEARED, NO ARREST Veh delay: 00:06				

Line Delays \geq 20 Minutes



There was no delay > 20 minutes.



Date	Day of week	A.M.	P.M.						
Light Rail Vehicles (LRVs) Availability - Peak July 2009									
07/01/09	WEDNESDAY	122	127						
07/02/09	THURSDAY	115	120						
07/03/09	FRIDAY	125	126						
07/06/09	MONDAY	116	117						
07/07/09	TUESDAY	117	120						
07/08/09	WEDNESDAY	116							
07/09/09	THURSDAY								
07/10/09	FRIDAY								
	MONDAY								
07/14/09	TUESDAY								
07/15/09	WEDNESDAY								
	THURSDAY								
07/17/09	FRIDAY								
07/20/09	MONDAY								
07/21/09	TUESDAY								
07/22/09	WEDNESDAY								
07/23/09	THURSDAY								
07/24/09	FRIDAY								
07/27/09	MONDAY								
07/28/09	TUESDAY								
07/29/09	WEDNESDAY								
07/30/09	THURSDAY								
07/31/09	FRIDAY								

Mainte-
nance
Holds

Green Division

Daily Maintenance Morning Status
Report Thursday

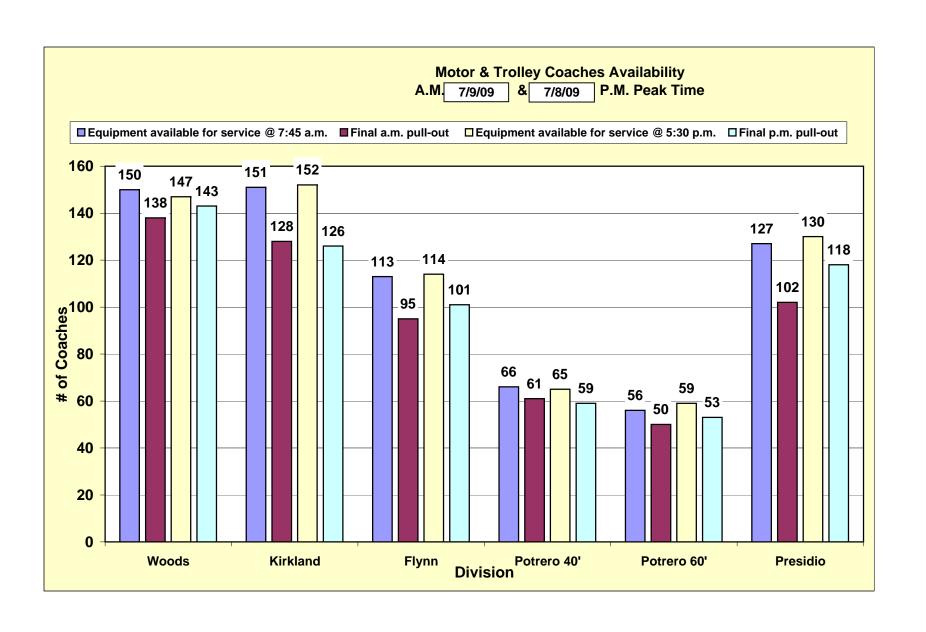
7/9/2009

Light Rail Vehicles (LRVs) on Hold Status @ 7:30 a.m.

AIR SYSTEM	0
ATCS	3
BRAKE SYSTEM	1
COUPLER	0
DOORS / STEPS	0
HVAC / AIR COMF.	0
LIGHT / MIRROR	0
PANTOGRAPHS	0
PROPULSION	3
TRUCK / FLAT WHEEL	0
PM / WEEKLY	4
SUPPORT SHOP	8
BODY/PAINT SHOP	3
FLEET APPEARANCE	0
PARTS	0
DESTSIGN / ELECT.	0
ACCIDENT & DERAIL	0
BREDA / VENDOR	0
ENGR / PROJECT	1
LONG TERM HOLDS	8
QUALITY ASSURANCE	0

TOTAL 31

	LRV2/3	PCC	Milan	Historic						
Green Division Daily Maintenance Thursday										
7/9/2009										
Morning Status Report @ 7:30 a.m.										
Fleet size	151	21	10	8						
Present	114	13	4	3						
demand										
Maintenance	31	8	3	4						
Holds										
Equipment	120	13	7	4						
available for										
service @										
7:30 a.m.										



	Woods	Kirkland	Flynn	Subtotal Diesel	Potrero 40'	Potrero 60'	Presidio	Subtotal Trolley	Totals	
Bus Maintenance Morning Status Report										
Information Reported I	oy Each [Division								
Morning (a.m.) availa	bility									
7/9/09										
Fleet size	181	155	124	460	75	74	165	314	774	
Present demand	138	137	95	370	61	50	102	213	583	
Extra service	0	0	0	0	N/A	N/A	N/A	N/A	0	
Scheduled maintenance	1	1	7	9	0	2	2	4	13	
Campaigns / retrofits	0	0	0	0	0	0	3	3	3	
Maintenance Holds	31	4	11	46	9	18	38	65	111	
Awaiting parts	9	2	1	12	1	0	18	19	31	
Radio	0	1	1	2	0	0	0	0	2	
Farebox	0	0	0	0	0	0	0	0	0	
Equipment available for service @ 7:45 a.m.	150	151	113	414	66	56	127	249	663	
Final a.m. pull-out	138	128	95	361	61	50	102	213	574	
Reserve fleet usage	0	0	0	0	0	0	0	0	0	
Trolley hot body defects	N/A	N/A	N/A	N/A	0	0	1	1	1	
Operator not outs	0	9	0	9	0	0	0	0	9	
Afternoon (p.m.) availability										
7/8/09	Woods	Kirkland	Flynn	Subtotal	Potrero	Potrero	Presidio	Subtotal	Totals	

7/8/09	Woods	Kirkland	Flynn	Subtotal Diesel	Potrero 40'	Potrero 60'	Presidio	Subtotal Trolley	Totals
Fleet size	181	155	124	460	75	74	165	314	774
Present demand	143	126	101	370	59	53	118	230	600
Extra service	0	0	0	0	N/A	N/A	N/A	N/A	0
Scheduled maintenance	1	1	2	4	0	0	0	0	4
Campaigns / retrofits	0	0	0	0	0	0	3	3	3
Maintenance holds	34	3	10	47	10	15	35	60	107
Awaiting parts	12	1	0	13	0	0	18	18	31
Radio	0	0	0	0	0	0	0	0	0
Farebox	1	0	0	1	0	0	0	0	1
Equipment available	147	152	114	413	65	59	130	254	667
for service @ 5:30									
p.m.									
Final p.m. pull-out	143	126	101	370	59	53	118	230	600
Reserve fleet usage	0	0	0	0	0	0	0	0	0
Trolley hot body defects	N/A	N/A	N/A	N/A	0	0	1	1	1
Operator not outs	0	0	0	0	0	0	0	0	0

	Schedul ed	Total Unavailable	Sick	Vacation	Unplanned Leave*	Other Reasons+	Total Unavailable	Sick	Vacation	Unplanned Leave*	Other Reasons-
Full-Time Opera Day: WEDNESD											
Green	246	50	17	9	14	10	20.3	6.9	3.7	5.7	4.1
Cable Car	130	27	7	6	11	3	20.8	5.4	4.6	8.5	2.3
Potrero	282	60	27	7	16	10	21.3	9.6	2.5	5.7	3.5
Presidio	211	37	12	8	8	9	17.5	5.7	3.8	3.8	4.3
Kirkland	253	48	15	11	12	10	19.0	5.9	4.3	4.7	4.0
Woods	315	59	18	12	17	12	18.7	5.7	3.8	5.4	3.8
Flynn	203	41	13	7	16	5	20.2	6.4	3.4	7.9	2.5
Total	1,640	322	109	60	94	59	19.6%	6.6%	3.7%	5.7%	3.6%
				Sui	mmary For Ti	he Last 7 Da	ivs				
/EDNESDAY 7 1	1,637	338	108	57	108	65	21%	7%	3%	7%	4
HURSDAY 7 2	1,629	318	98	55	107	58	19%	6%	3%	7%	5
RIDAY 7 3	1,673	348	114	66	100	68	21%	7%	4%	6%	4
ATURDAY 7 4	1,010	193	101	24	27	41	19%	10%	2%	3%	5
UNDAY 7 5	1,068	263	103	23	80	57	25%	9%	2%	7%	6
ONDAY 7 6	1,657	379	146	57	100	76	23%	9%	3%	6%	5
JESDAY 7 7	1,626	361	136	58	96	71	22%	8%	4%	6%	4

^{*} Unplanned leave includes: absent without leave (AWOL), claimed industrial injury, leaves, suspension, sick on run...

⁺ Other reasons includes:1 Day vacation, banked holiday, floating holiday, jlmb, birthday, non-driving status, training.